



Your Dream Home Built to Perfection: Trust Jayabharath

Seeking a top-quality home builders in Madurai? Discover Jayabharath Homes,where meticulous craftsmanship,unwavering commitment, and a dedication to exceeding your expectations set us apart. Let us turn your dream residence into a reality.

With over 30 years of experience as a renowned Real Estate Builder & Construction Company, Jayabharath Homes has transformed the skylines of Madurai and Coimbatore. We've lovingly built over 2000 homes, fostering joyous living spaces for countless families. Our signature approach blends time-honored building techniques with cutting-edge innovation, ensuring each home and villa showcases our superior quality. As experts in Home Building and Construction Management, we're renowned for our reliable property management and unmatched craftsmanship Our profound understanding of families' desires positions us as a trusted and sought-after builder in Madurai and Coimbatore. Let us bring your dream home to life with unwavering precision, meticulous care, and three decades of proven excellence.

JAYABHARATH'S ADVANTAGES



30+ Years of Trust



Location Advantages



Superior Construction Technology



Customer Focus & Service



High Quality



Return on Investment



On Time Delivery





Welcome to Twin Tower,

Where luxury and modern living come together in our spectacular Urban living. These Towers thoughtfully designed with 70 Flats, including 1BHK, 2BHK, and 3BHK units, offering a perfect blend of style, comfort, and convenience. The remarkable Twin Tower boast impressive elevations that reflect contemporary architecture and sophisticated design, providing an unparalleled living experience.





SALIENT FEATURES

- Delivering the seamless fusion of comfort and opulence at Jayabharath Twin Tower residential enclave spanning 62 cents , nested in the heart of suryanagar
- Offering 70 Finest 1,2,& 3 BHK Affordable apartments built on a Stilt+5 Floor.
- Size ranges from 650 sq.ft to 1350 sq.ft
- 30 + Lifestyle Amenites of outdoor & indoor recreational facilities for a superior living.
- 45 % of open land area adds to the efficiency of the building.
- Power backup for 1BHK-500W, 2BHK-750W and 3BHK-1 KV
- Light, ventilation, vaastu, privacy & aesthetic are the 5 important pillars in planning our unit plans.
- Huge windows assuring 3 times greater light and ventilations
- Value for money investment & assured multiple returns.







Twin Tower: A Vision of Modern Elegance

The Twin Tower is designed to stand out with their sleek, modern architecture and stunning elevation, making them a landmark in Madurai. With spacious apartments and cutting-edge design elements, these towers represent the pinnacle of urban living.

- Sophisticated façade with high-quality finishes and materials
- Architecturally designed to maximize natural light and ventilation

STILT PLAN & FLOOR PLAN

Stilt Floor Plan

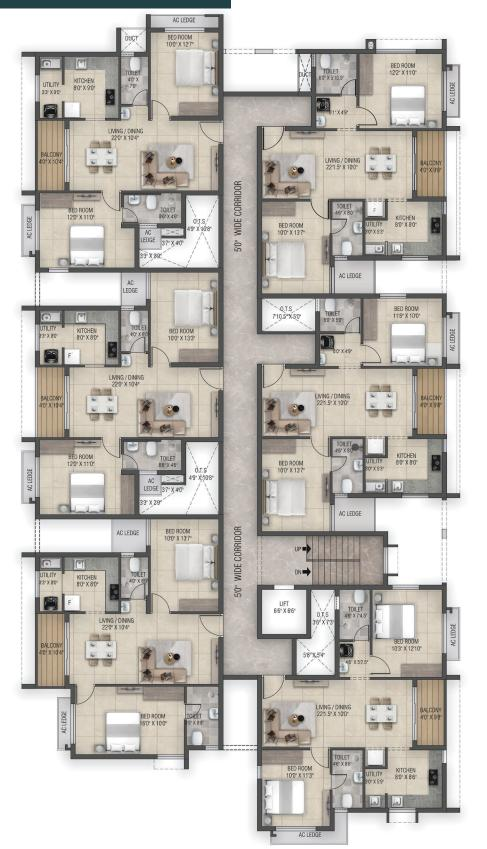




STILT FLOOR PLAN

FIRST FLOOR A BLOCK PLAN





FIRST FLOOR B BLOCK PLAN

AC LEDGE





Typical Floor A Block Plan (1st - 5th Floor)



A-102 TO 502(2BHK)	
P.A - 865	
C.A - 160	
S.A - 1025	

	AC LEDGE		W E
A-103 TO 503(2BHK) P.A - 874 C.A - 162 S.A - 1036	DUCT BED ROOM 100'X 127 TOLET 32 X 900 BD X 900 270'X 104 CUNING / DINING 220'X 104 CUNING / DINING 20'X 104 CUNING / DINING / DINING 20'X 104 CUNING / DINING / DIN	HOUER BED ROOM BED ROOM BED ROOM BED ROOM BED ROOM BED ROOM CUTURY BED ROOM CUTURY BED ROOM CUTURY BED ROOM CUTURY BED ROOM CUTURY CUTURY BED ROOM CUTURY BED ROOM CUTURY CUTURY BED ROOM CUTURY CUTURY CUTURY BED ROOM CUTURY CUT	<mark>A-104 TO 504(2BHK)</mark> PA - 877 C.A - 163 S.A - 1040
A-102 TO 502(2BHK) P.A - 865 C.A - 160 S.A - 1025	LEDGE UTULET UTULET UTULET UNNS/DINNS 220 X 104 BALCONY UNNS/DINNS 220 X 104 UNNS/DINNS 220 X 104 BALCONY UNNS/DINNS 220 X 104 BALCONY UNNS/DINNS 220 X 104 BALCONY UNNS/DINNS 220 X 104 BALCONY UNNS/DINNS 220 X 104 BALCONY UNNS/DINNS 220 X 104 BALCONY BALCONY UNNS/DINNS 220 X 104 BALCONY UNNS/DINNS 220 X 104 BALCONY UNNS/DINNS 237 X 29 BALCONY BALCO	BED ROOM 10° X 13? BED ROOM 10° X 13? AC LEDGE	A-105 TO 505(2BHK) P.A - 852 C A - 158
A-101 TO 501(2BHK) P.A - 879 C.A - 163 S.A - 1042	BALCONY 40 X 104 BO BALCONY 40 X 104 BED ROOM 160' X 100' BED ROOM 160' X 100' BED ROOM 10 KET 10 KE	UP DIM DI DI DI DI DI DI DI DI DI DI	4'6"
		AC LEDGE	DRRIDOR

WIDE CO



Typical Floor B Block Plan (1st - 5th Floor)





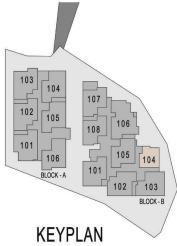


UNIT PLAN

Type 1 - 1 BHK + 1T - South Facing





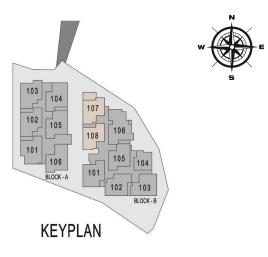


TYPE 1 - 1 BHK - SOUTH FACING

BLOCK	UNIT NO	CARPET AREA	SALEABLE AREA	UDS
BLOCK B	B - 104 TO 504	424 Sq.ft	646 Sq.ft	248 Sq.ft



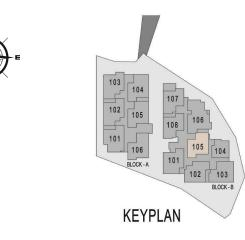
Type 2 - 2 BHK + 2T - East Facing



TYPE 2 - 2 BHK - EAST FACING

BLOCK	UNIT NO	CARPET AREA	SALEABLE AREA	UDS
BLOCK B	B - 107 TO 507	637 Sq.ft	970 Sq.ft	373 Sq.ft
	B - 108 TO 508	617 Sq.ft	933 Sq.ft	359 Sq.ft

Type 3 - 2 BHK + 2T - North Facing



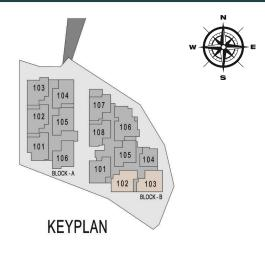
TYPE 3 - 2 BHK - NORTH FACING

BLOCK	UNIT NO	CARPET AREA	SALEABLE AREA	UDS
BLOCK B	B - 105 TO 505	641Sq.ft	958 Sq.ft	368 Sq.ft





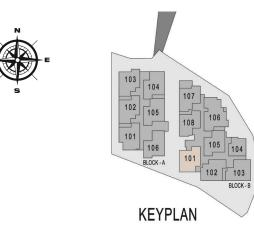
Type 4 - 2 BHK + 2T - North Facing



TYPE 4 - 2 BHK - NORTH FACING

BLOCK	UNIT NO	CARPET AREA	SALEABLE AREA	UDS
BLOCK B	B - 103 TO 503	680 Sq.ft	1015 Sq.ft	390 Sq.ft
BLOCK B	B - 102 TO 502	663 Sq.ft	974 Sq.ft	374 Sq.ft

Type 5 - 2 BHK + 2T - East Facing



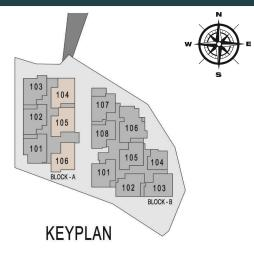
TYPE 5 - 2 BHK - EAST FACING

BLOCK	UNIT NO	CARPET AREA	SALEABLE AREA	UDS
BLOCK B	B - 101 TO 501	686 Sq.ft	1008 Sq.ft	388 Sq.ft





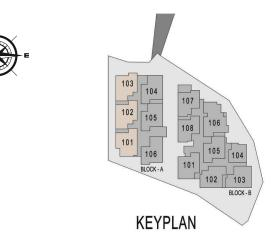
Type 6 - 2 BHK + 2T - North Facing



TYPE 6 - 2 BHK - NORTH FACING

BLOCK	UNIT NO	CARPET AREA	SALEABLE AREA	UDS
BLOCK A	A - 104 TO 504	704 Sq.ft	1040 Sq.ft	400 Sq.ft
BLOCK A	A - 105 TO 505	680 Sq.ft	1010 Sq.ft	388 Sq.ft
BLOCK A	A - 106 TO 506	680 Sq.ft	1008 Sq.ft	388 Sq.ft

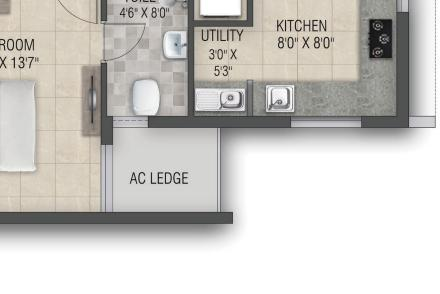
Type 7 - 2 BHK + 2T - East Facing



TYPE 7 - 2 BHK - EAST FACING

BLOCK	UNIT NO	CARPET AREA	SALEABLE AREA	UDS
BLOCK A	A - 101 TO 501	711 Sq.ft	1042 Sq.ft	401 Sq.ft
BLOCK A	A - 102 TO 502	690 Sq.ft	1025 Sq.ft	394 Sq.ft
BLOCK A	A - 103 TO 503	697 Sq.ft	1036 Sq.ft	398 Sq.ft



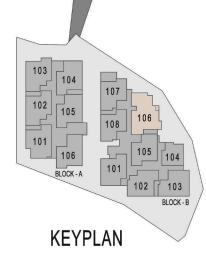




TYPE 6 - 2 BHK - NORTH FACIN

BLOCK	UNIT NO	CARPET AREA	SALEABLE AREA	UDS
BLOCK A	A - 104 TO 504	704 Sq.ft	1040 Sq.ft	400 Sq.ft
BLOCK A	A - 105 TO 505	680 Sq.ft	1010 Sq.ft	388 Sq.ft
BLOCK A	A - 106 TO 506	680 Sq.ft	1008 Sq.ft	388 Sq.ft





TYPE 8 - 3 BHK - NORTH FACING

BLOCK	UNIT NO	CARPET AREA	SALEABLE AREA	UDS
BLOCK B	B - 106 TO 506	944 Sq.ft	1384 Sq.ft	532 Sq.ft



"The Perfect Entrance to Your Dream Home"

BHA

35

A Y A B H

A R A T H



30 + Amenities

RECREATIONAL AMENITIES

- Club House
- Community Events
- Community Garden
- Jogging or Walking Paths
- Aerobic or Calisthenics Area
- Senior Citizen Sitting Area OR Association Room
- 8 Shaped Walking Track
- Gym or Fitness center
- Yoga or Meditation Room

PARKING AMENITIES

- Covered Parking
- Designated Parking Space
- Electric Vehicle Charging Stations
- Car Washing Bay

ACCESSIBILITY AMENITIES

• Elevators

ĩmagesbazaar


- Wide Doorways
- Wide Hallways
- Architecture Ventilation Designs
- Pre Planned Water Drain System
- Street Lights

TECH AMENITIES

- Smart Lighting
- Solar Power Backup for Common Area

SECURITY AMENITIES

- Controlled Entry
- Gated Entrance
- Indoor Entry Monitering
- Secured Parking
- Security Cameras 24/7
- 24/7 Power Back Up





IAYABHARATH

"A Bird's Eye View of Perfect Living"

14

SPECIFICATION



- RCC Framed Structure and Solid Block used for External/Internal walls
- Earth Quake Resistant Structure to adhere to Seismic Zone.
- Anti-Termite Treatments wherever applicable during Construction Stage.
- Solid Block Used in Stilt Floor.

DOORS/WINDOWS/VENTILATORS:



- Main Door 7 ft Height Factory Made Door , 35 mm thickness Flush Shutter with Designer Hardware of Dorset OR Equivalent Make.
- Bedroom /Toilet Door 7 ft Height Factory Made Door , 32 mm thickness Flush Shutter with Designer Hardware of Doorset OR Equivalent Make.
- White UPVC Sliding Window & Sliding French Door With Clear Glass.
- White UPVC Louver Type Ventilators.

GRILLS:

- Ms Grill for window
- MS Handrail for balcony
- SS Grill Handrail Railing for staircase





- Living, dining, kitchen and Bedrooms 600 x 600 vitrified tile.
- Balcony & Toilet Anti skid Flooring of suitable size.
- Corridor & Typical Floor Lobby Vertified Tile as per Architect Design.
- External Drive Way Concrete Paver Block
- Stilt and Basement Car Parking Granolithic Concrete Flooring.
- Kitchen ceramic wall tiles up to 2 feet above the platform.
- Toilets- Vitrified wall tiling up to 7 feet height
- Terrace weather proof tiles.
- Black Granite Counter top in kitchen

PLUMBING & SANITARY:



- All sanitarywares in ceramic of superior brands like Parryware or equivalent will be provided
- EWC (European Water closet) with health faucet of superior brand like Parryware or equivalent will be provided.
- Counter Top washbasin with polished granite slab in toilet of All bedroom of superior brand like Parry ware or equivalent will be provided.
- All plumbing CP fittings of superior brand like Parryware or equivalent will be provided.
- Single lever HI FLOW concealed diverter of like Parryware makes of hot & cold mixer with overhead shower will be provided in the toilets.
- CPVC pipelines/PVC Soil waste lines/sewage pipelines & Rainwater lines of superior brands like AAS HIRWAD/ASTRAL or Equivalent ISI certified will be provided.
- Stainless steel sinks with drain board in kitchen.

ELECTRICAL FIXTURES/FITTINGS:



- Three-phase power supply with concealed wiring will be provided
- All switches will be of Legrand or equivalent make.
- Cables & wiring will be of KUNDAN / FINOLEX / POLY CAB or equivalent make.
- SPLIT A/C provision with electrification will be provided in all bedrooms.
- 15A plug points will be provided for refrigerator, washing machine.
- Geyser provision with electrification will be provided in All bedroom
- Adequate plug points for electrical appliances in kitchen
- 5A socket for chimney will be provided in kitchen and Exhaust fan point in all toilets.
- Concealed TV points will be provided in Living and bedroom.
- Surface Light will be provided Living room, kitchen, Bedroom and Bathroom

PAINTING FINISHES:



• All internal walls will be coated with 2 coats smooth putty, 1 coat of primer and 2 coats of emulsion paint of Asian/Dulux or Equivalent make.

- Elevation 1 coat white cement,1 coat primer, 2 coat weather proof emulsion and other 3 side external walls will be finished with 1 coat white cement and 1 coats of weather proof emulsion paint of Asian/Dulux or Equivalent make.
- Ceilings will be finished with 2 coat smooth putty, 1 coat of primer and 2 coats of oil bound distemper.
- MS Railing (Balcony & Staircase) finished with enamel paint aesthetically designed & fixed to wall.

COMMON SPECIFICATION :



- LIFT Elevator of 8 passanger automatic lift will be provided
- BACK UP 100% Power Backup for common amenities &
- UNIT SIGNAGE BOARD Respective unit numbers sign board will be provided in lift lobby.
- WATER STORAGE Centralized UG Sump provided in the Stilt Floor.
- SAFETY- CCTV Surveillance cameras will be provided all around the building at pivotal locations.
- WALK WAY Walking spaces well defines as per landscape design intent.
- SECURITY Security booth will be provided at the entry/exit.
- COMPOUND WALL Site perimeter fenced by compound wall with entry gates.
- LANDSCAPE Suitable landscape at appropriate places in the project as per design.
- INTERNAL DRIVE WAY- Interlocking paver block for drive way areas.

COMPLEMENTARY:



- Modular wardrobes for 2 bedrooms
- European look modular kitchen
- Ro water Unit

INTERIOR

s.

(F)

LIVING ROOM





MASTER BEDROOM

EAT SLEEP FOOTBALL REPEAT

(.)

Par

Ser and

88:88

3



PAYMENT TERMS

S.NO	PERIOD OF PAYMENT	% OF PAYMENT
1	Booking Advance	2.5%
2	On Agreement	30%
3	Completion of Foundation & Basement	10%
4	Completion of Stilt Floor RCC	10%
5	Completion of 1st Floor RCC	10%
6	Completion of 3rd Floor RCC	10%
7	Completion of 5th Floor RCC	10%
8	Completion of Plastering	10%
9	Completion of Tiles	5%
10	At the Time of Handing Over	2.5%
	TOTAL AMOUNT	100%

NEAR BY LOCATION



Schools

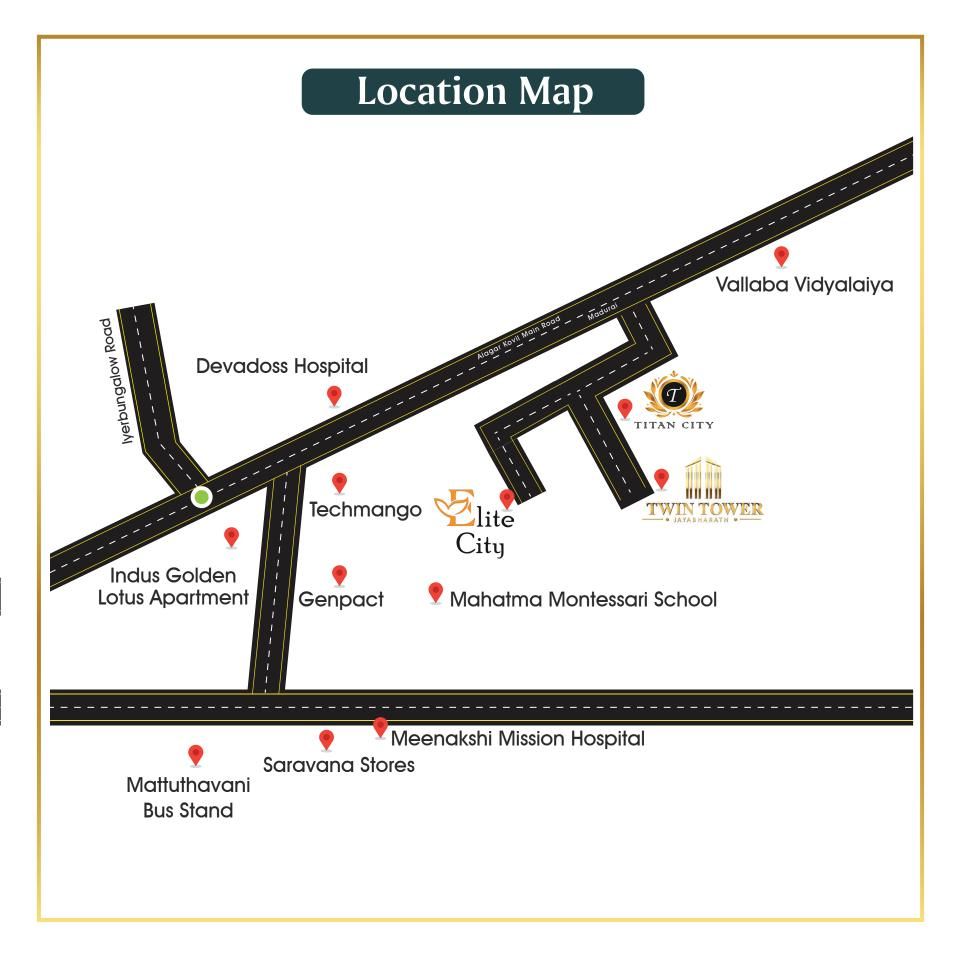
- 4 km Mahatma School
- 4 km EBG School
- 5 km Vallaba Vidyalaya
- 0.5 km Mary Ann School
- 5.5 km Xavier School
- 6 km Vikaasa World School

Hospitals


- 2.5 km Devadoss Hospital
- 4.5 km Meenakshi Mission Hospital
- 5.5 km BGM Specialty Hospital
- 5 km Preethi Hospital
- 5 km Guru Hospital

LandMark

- 4 km Mattuthavani busstand
- 6 km Vishaal De mall
- 1 km Vijaykrishna mahal











TWIN TOWER AMENITIES











Exceptional Architectural Design and Elegant Exteriors:

• Modern and Innovative Elevation: Each apartment is designed with attention to detail, from sleek lines to carefully planned facades, creating a harmonious balance between style and function.

• Ample Natural Light: Thoughtfully placed windows and balconies ensure your home is filled with natural light, enhancing the overall aesthetic.





Luxurious and Majestic Elevations

Our apartments are the epitome of luxury, combining grandeur with modern architecture. The exteriors boast majestic elevations, featuring expansive windows, large balconies, and a premium combination of materials. With an emphasis on spaciousness and privacy, these homes are designed to make a statement while ensuring comfort.



TWIN TOWER :

No.25/1C, Titan City, Offset to Twad Colony, Alagar Kovil Main Rd, Surya Nagar, Madurai, Tamil Nadu 625007

CORPORATE OFFICE:

M.A.R Tower, NO:625-A, 1st Floor, Anna Salai, opp. Police Station, Madurai, Tamil Nadu 625020

www.jayabharath.com | Info@jayabharath.com

FOR BOOKING CONTACT () 99944 22222

DISCLAIMER

Whilst reasonable care has been taken in preparing the brochure and constructing the model and sales gallery show flat (the materials), the developer and its agents shall not be held responsible for any inaccuracies in their contents or between the materials and the actual unit. All statements, literature and depictions in the materials are not to be regarded as a statement or epresentations of the fact. Visual representations such as layout plans, finishes, illustrations, pictures, photographs and drawings contained in the materials are artists' impressions only and not representations of fact. Such materials are for general guidance only and should not be relied upon as accurately describing any specific matter. All information, specifications, plans and visual representations contained in the materials are subject to changes from time to time by the developer and/or the competent authorities and shall not form part of the offer or contract. The sales and purchase agreement shall form the entire agreement between the developer or the agent) made. No part of the materials shall constitute a representations or warranty. Measurements given for the kitchen includes the utility area also. All measurements for all rooms are in feet, inches and meters. Payment patterns are subjected to change based on the construction process

MAP LOCATION



TWIN TOWER